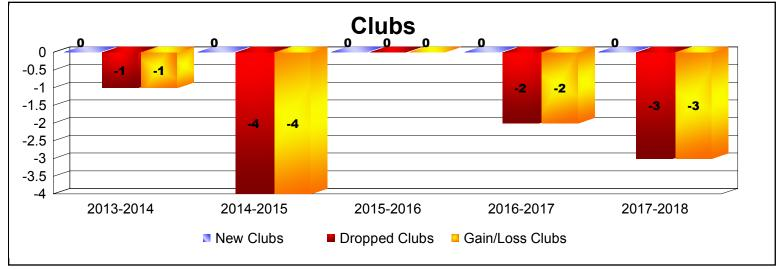
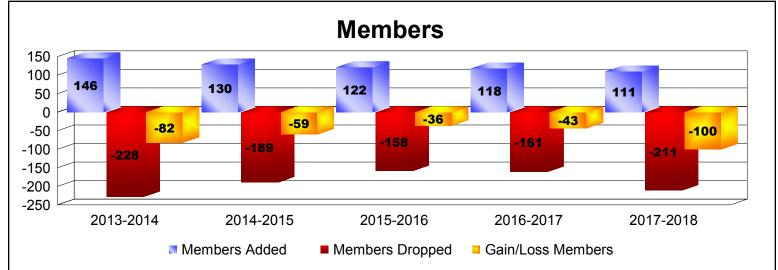
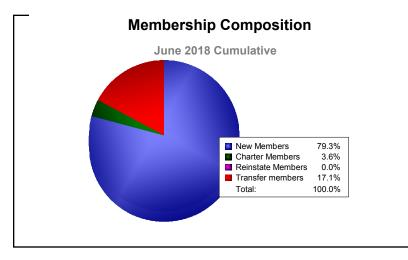
District 106 C

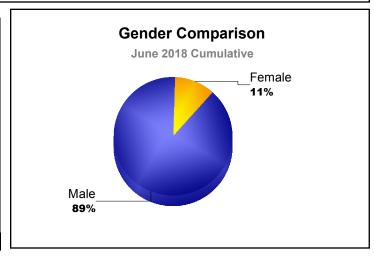
As of June 2018 Cumulative

Year	New Clubs	Dropped Clubs	Gain/ Loss Clubs	New Members	Charter Members	Reinstate Members	Transfer Members	Total Member Added	Total Members Dropped	Gain/ Loss Members
2013-2014	0	-1	-1	101	5	4	36	146	-228	-82
2014-2015	0	-4	-4	118	1	1	10	130	-189	-59
2015-2016	0	0	0	113	0	2	7	122	-158	-36
2016-2017	0	-2	-2	113	0	1	4	118	-161	-43
2017-2018	0	-3	-3	88	4	0	19	111	-211	-100
Average	0	-2	-2	107	2	2	15	125	-189	-64









MBR0065 Page 1 of 1 8/27/2018 9:22:16AM